
# Year 3 & 4 Making Club: Articulated Beasts


By <u>Sheila Ceccarelli</u>

Articulated Beasts



Articulated Beast & 'HP Sauce at D&T and Making Club

During the first two sessions at D&T and Making Club, I introduced children to the use of pliers and the manipulation of wire whilst working on a set brief 'to make an articulated beast'.



Year three pupil uses pliers and wire to make moving parts at D&T and Making Club

	Please	log	in	here	to	access	full	content.
Username								
Password								

Login 🛛 Remember me				
Forgot Password				

To access all content, I would like to join as...

#### An Individual



Creative practitioners, educators, teachers, parents, learners… <u>From £3.50</u>

### An Organisation...



Schools, Colleges, Arts Organisations: Single and Multi-Users From £42

AccessArt is a UK Charity and we believe everyone has the right to be creative. AccessArt provides inspiration to help us all reach our creative potential.

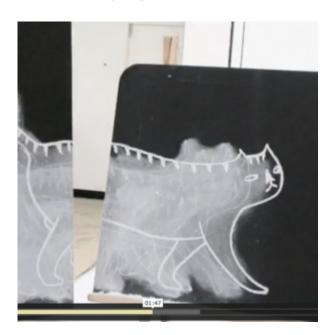
# You May Also Like...

## Pathway: Making Animated Drawings




<u>This is featured in the 'Making Animated</u> <u>Drawings' pathway</u>


Talking points: Making drawings move



Talking Points: paper cut puppets



## Talking Points: Lauren child



## Talking Points: Lotte reiniger

