Visual Arts Planning: Toys, Puppets and Dolls

<< Go Back To Our Visual Arts Planning Collection</pre>

Explore our collection of Toys, Puppets and Dolls resources.

Toys can provide an excellent and engaging subject matter, and one which helps nurture a strong sense of ownership within pupil's artwork. The following resources might be useful in an exploration of toys.

Tell us what you are planning to cover or explore this term in your school or institution and we'll recommend resources or learning approaches which we think might feed your teaching.

Contact us by email.




Favourite Soft Toys



<u>Create continuous line drawing of toys,</u> <u>and use watercolour washes to help pupils</u> <u>describe form.</u>

Drawing Toys by Torchlight



This resource explores how children can

create illustrations based upon drawings
of toys using charcoal and torchlight.

Drawing Stories



In this resource single lines of descriptive text are used to inspire the creation of small "scenes" which the children build with toys.

Shakespearean Sock Puppets



Shakespeare's Macbeth is used as inspiration for these puppets made from nylon socks and assorted fabrics.

Pop-Up Puppets



Inspired by the Historical painting 'Penelope and Her Suitors' Jan Miller shows how to make characterful puppets using a cone and stick pop-up technique.

Middle Eastern Shadow Puppets



How a group of Year 4 children created shadow puppets inspired by Middle Easter architecture and devised a performance for the whole school.

Mixed Media Marionettes



A workshop providing teenagers with the opportunity to re-engage with a playful,

child-like sense of making and exploration of materials.

Shipwrecked! A Shadow Puppet Play




Creating shadow puppets over an extended project, using simple tools and techniques.

Articulated Beasts



Young children use pliers, needles and wire to turn their contour drawings into wonderful, articulated beasts.

Animating Articulated Beasts



<u>Pupils work in pairs taking turns to be</u> <u>the photographer or the animator.</u>

Wire and Paper Marionette



In this simplified version of making a marionette, just the head and arms are attached to a cross bar.

Prop Making for Toys



Pupils will be able to imagine and create a life and environment for their toy, inspired by the original 1970s series of Paddington Bear.

Drawing soft toys inspired by maurice sendak




<u>Pupils made drawings of toys focusing on</u> <u>mark making inspired by Maurice Sendak</u>

animating puppets



Bring your puppets to life! Use video, camera, apps and tablet devices to create story and animation.

Steampunk Robots



Introducing the technique 'kitbashing'.
Kitbashing is the art of making a
sculpture by taking bits out of broken
plastic toys or using found and recycled
objects.

Making A Treasure Box



A 10 year old girl recounts her experience constructing a treasure box filled with made objects.