
Turkish Map Fold

By Theresa Easton

In this post printmaker Theresa Easton shows us how to make a Turkish Map Fold. From one Map Fold to a whole concertina full, see how this project can be expanded or simplified for different age groups. Try it with plain paper, patterns or your own designs!



	Please log in here to access full content.
Username	
Password	
	Login 🛛 Remember me
	<u>Forgot Password</u>

To access all content, I would like to join as...

An Individual



Creative practitioners, educators, teachers, parents, learners… <u>From £3.50</u>

An Organisation...



Schools, Colleges, Arts Organisations: Single and Multi-Users From £42

AccessArt is a UK Charity and we believe everyone has the right to be creative. AccessArt provides inspiration to help us all reach our creative potential.


What We Like About This

Resource….


"This activity is a great example of how we can use paper as the focus of creativity. Often we use paper purely for drawing or painting on, but here, it is central to the activity itself. While these particular folded sculptures have their roots in Turkish culture, you could still deliver the activity if looking at things like Origami too, thus linking it across different cultures" – *Rachel, AccessArt*

You Might Also Like....

Puzzle Purses Part 1



Puzzle Purses Part 2



Paperback Figures

