Monoprinting Inspired by Goya, Turner and Cornelius in the Education Room at the Fitzwilliam Museum, Cambridge

This post follows on from Gathering Marks and Tearing Paper to Appreciate Prints by Goya, Turner and Cornelius at the Fitzwilliam Museum, Cambridge and shares how teachers enjoyed monoprinting on a big scale. The session was facilitated by Paula Briggs and Sheila Ceccarelli from AccessArt and Kate Noble from the Fitzwilliam Museum, Cambridge.

Making Collographs with Andy Mckenzie: Week One

Artist, Andy Mckenzie worked with teenagers for two, one and a 1/4 hour sessions and introduced them to making collagraphs.

Printing processes that use everyday materials to develop

a creative focus for anyone, anywhere By Ruth Purdy

Printing processes that use everyday materials to develop a creative focus for anyone, anywhere. By Ruth Purdy

Using Monoprinting and Sketchbooks to Explore GCSE English Literature Poetry

A session for teenagers exploring how a hands on creative activities might engage students in their revision, and how monoprinting and sketchbook processes might aid a personal connection to the poetry text.

Following on Screen Printing with Andy Mckenzie

Following Andy's Introduction to Screen Printing, teenagers worked during an 1 1/4 hour long session to build images printing over the previous week's work.

Introducing Screen Printing with Andy Mckenzie

Red to Green: Monoprinting

Monoprinting is an excellent way to access mark making and drawing but with a bit of 'distance' from the finished work. Results are always unexpected and the process itself very engaging, so any potential anxiety about what a finished drawing 'should' look like is taken away.

Red to Green: Block Printing

enjoyed the process of block printing

Aspire to Create: Inspired by Nature & Empowered by Creativity - Red to Green

One: Casting



Exploring mark making into wet clay,
mould making, mixing and pouring plaster

Two: Patterns in Nature, Line and Wire



<u>Using drawing to look at designs and patterns in nature to inspire the creation of wire sculpture</u>

Three: Taking Rubbings and Making Compositions



Recording the surrounding world by taking rubbings

Four: Block Printing



Learners are introduced to block printing

Five: Monoprinting




Exploring texture, pattern and mark making through monoprinting

Six: Steps to Observational Drawing



Four steps to enabling observational drawing

Seven: Making Sculpture



<u>Learners explore sculptural principles of</u>
<u>form, space and balance</u>

Eight: Wax Resist and Scraffito



<u>Introducing colour with wax resist and</u> <u>scraffito techniques</u>



In the Company of Birds

You May Also Like....

Visual Arts Planning Collections: Birds



swoop



Birds in trees



Printing at Battyeford Primary, Inspired by Hester Cox

Making and Drawing Birds

creating decorative designs from birds: markmaking, texture and pattern



In the Company of Birds



nest



Rowan: Making a Clay Bird from a Mould



dragons and birds in eggs: hidden and revealed



making birds! sculptural ideas for primary schools



Sculptural Birds in Flight by Teenage Makers




rook: transforming materials



Printing at Battyford Primary, Inspired by Hester Cox



'Flock' at Prospect House School, Inspired by Veronica Lindsay-Addy



book transformation: flock of birds



drawing birds with mixed media: creating effects with oil pastels, crayons and ink washes



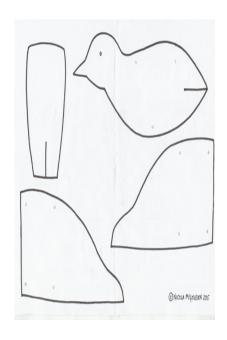
'Dawn Chorus' by Marcus Coates



Colourful Sculptural Birds by Pupils at Donhead Preparatory School



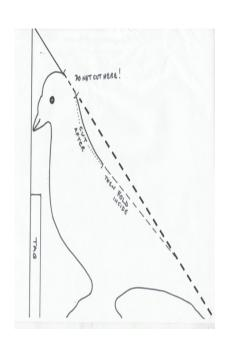
Priscilla the Puffin: Make a Simple Bird Mobile



How to Make a Simple Origami Bird by Melanie Johns



Paper Pidgeon Project



'Birds in the Trees' by Pupils at Battyeford Primary School



Brave Young Makers: Year Three Pupils at Ridgefield Primary Transform materials into Birds and Insects



making modroc sculpture



cantus articus (Concerto for birds and orchestra) Op.61: Images Inspired by Music





Perseverance, Determination and Inventiveness: Building Nests



Inspired by Joseph Cornell:

Making a Decorative Aviary Box

See This Resource Used In Schools...













Making a Collagraph Print by Suzie Mackenzie


Dragons & Birds in Eggs: Hidden and Revealed

You May Also Like....

Visual Arts Planning Collections: Birds



monoprinting with carbon copy paper



Exploring Portraits with Eleanor Somerset

You May Also Like...

Visual Arts Planning Collections: Portraits



Egg Box Gargoyles



fruit inspired clay tiles



Using Sketchbooks to Inform Larger Work

Making Big Monotypes with Sheila Ceccarelli

Drypoint Etching

You May Also Like...

Visual Arts Planning Collections: Portraits



kitchen lithography



video enabled printmaking resources



Painting the Savannah by Chloe Williams