Sculptures with Personality, Inspired by Anglo Saxon Houses

This resource shares a 3 hour session with Year 6 children from Barton Church of England Primary School. Children were studying the Anglo Saxons and we thought it would be a good opportunity to explore making skills.

Led by Paula Briggs, children to "make sculptures inspired by" an Anglo Saxon Village.

A "Wallpaper" Sketchbook – Enabling Drawing by Getting Rid of the White page

Fabulous Fish

Fabulous Fish was a Brilliant Makers workshop, for year four pupils, led by Sheila Ceccarelli, raising ocean awareness at Ridgefield Primary School, Cambridge.

Ink & Foamboard Architecture

Inspired by "Amphis" by Folke Köbberling and Martin Kaltwasser at Wysing Arts Centre, this post shares how the children went on to make architectural models based upon their exploration with Paula Briggs.

Under the Ocean Mirrors

This was an afternoon session for year four pupils at Ridgefield Primary School, Cambridge, and part of AccessArt's Brilliant Makers Club, a campaign supporting and championing making experiences in schools. By Sheila Ceccarelli

Making Shells

This was an afternoon session for year four pupils at Ridgefield Primary School, Cambridge, and part of AccessArt's Brilliant Makers Club, a campaign supporting and championing making experiences in schools. This session was aimed at children who love making, and was limited to eight pupils, to allow for a rich, and rewarding experience and plenty of time to play with, and explore materials.

Making Boats that Float Out of Everyday Materials

What Makes a Boat Float? This was an afternoon session for year four pupils at Ridgefield Primary School, Cambridge, and part of AccessArt's Brilliant Makers Club, a campaign supporting and championing making experiences in schools. By Sheila Ceccarelli

Drawing Into Space with Melissa Pierce Murray

In this session, artist Melissa Pierce Murray invited students to create three-dimensional drawings from tape, string and paper, using the entire room as our canvas.

Arts and Minds: Time to Introduce Ourselves – A Sculpture Challenge

Making Sculptural Interpretations of 18th Century Portraits at the Fitzwilliam Museum, Cambridge

This post shares how Paula Briggs and Sheila Ceccarelli from AccessArt and Kate Noble from the Fitzwilliam Museum, Cambridge, enabled teachers to explore making three dimensional interpretations of two dimensional 18th Century portraits.

Making Sketchbooks at the Fitzwilliam Museum, Cambridge

This post shares how Paula Briggs and Sheila Ceccarelli from AccessArt and Kate Noble from the Fitzwilliam Museum, Cambridge, enabled teachers to make sketchbooks and explore them as a physical space to connect and collect ideas and observations from museum collections.

Making Giant Withie Lanterns

With 'festivals of lights' in November and December, teenagers at AccessArt's Experimental Drawing class had a fun time constructing giant lanterns out of withies and wet-strength

Time to Introduce Ourselves – Initial Sculpture!

Doodling with Stuff

Paula Briggs shows how to create a safe environment fo pupils to explore a range of materials which they would be able to manipulate and transform.

Steampunk Robots: A Kitbash Sculpture Unit

This resource, by Esmé Dawson, shows the processes students went through to create a robot sculpture that could live in a steampunk world. The main technique used was 'kitbashing;' the art of making a sculpture by taking bits out of broken plastic toys or using found and recycled objects.

Brushes, Rollers and Dabbers – Year 4 Pupils Use Mixed Media to Make Mark Making Tools

to explore constructing in mixed media and using inventiveness and innovation to create painting tools, which would later be used to paint a Communal Drawing of the River.

Making Large Scale, Screenprinted, Collaged, Co-Created Campaign Posters!

You May Also Like...

Make, Build, Create: Sculpture Projects for Children by Paula Briggs



Published by Black Dog Books

#WHATDIDMYCHILDMAKE




Shadow Puppets and

Whiteboards

You May Also Like...

Pathway: Shadow Puppets




<u>This is featured in the 'Shadow Puppets'</u> <u>pathway</u>

Talking Points: Cut Outs




Talking Points: Malaysian Puppets



Talking Points: Lotte Reiniger



Session Recording: Making Shadow Puppets



Rowan: Clay Coiling Techniques to Make Penguins,

Tweety Pie and a Dalek too!

Artist led facilitation in a setting for adults with learning disabilities; Abi, Sarah and students show how they made clay birds using clay coiling techniques and with a plaster mould for the birds' bases.

Perseverance, Determination and Inventiveness: Building Nests

Year 4 pupils from Comberton Village College and Cambourne Village College feeder schools met for a Gifted and Talented Sculpture Masterclass led by AccessArt at Bourn Primary Academy. The session centred around an exploration of the materials and construction methods we might use to build inventive, sculptural nests.