Top Tips for Cardboard Creations

By <u>Tobi Meuwissen</u>

In this resource children will explore the possibilities of cardboard. Children will utilise our ethos of design through making, working with materials to learn about the properties as they go. As well as improving dexterity skills, children will be encouraged to push the boundaries of imaginative design. Make cardboard worlds related to a topic or give children the opportunity to be inventors. This activity is perfect for EYFS and SEND as well as Primary Level children, and can be adapted according to abilities.



	Please log in here to access full content.
Username	
Password	
	Login ⊠ Remember me
	<u>Forgot Password</u>

To access all content, I would like to join as...

An Individual



Creative practitioners, educators, teachers, parents, learners...

From £3.50

An Organisation...



Schools, Colleges, Arts Organisations: Single and Multi-Users From £42

AccessArt is a UK Charity and we believe everyone has the right to be creative. AccessArt provides inspiration to help us all reach our creative potential.

DALER > ROWNEY



See This Resource Used In Schools...





You May Also Like

Creating a book world




World in a matchbox



Insect hotels



Pedagogy in 250 words: Making is hard



Prop Making for Toys



Exploring A Midsummer Night's Dream: Costume Design for Bottom

See This Resource Used in Schools...







Collecting Colour in my Moodboard Book

What We Like About This Resource...

"It's really nice to see that although Rachel Parker works quite digitally, her process from the beginning is very tactile. Rachels books act as a really great source of inspiration, helping to break down the creative blocks that we all get from time to time. Having a sketchbook dedicated to colour means that as well as working with colours that you already love, you can test new colour palettes and see colours from a new perspective. I especially love how Rachel picks up on the different tones in colours by looking at the way light hits it in order build her colour palette around those supporting tones as well as big statement colours." — Tobi, AccessArt

You Might Also Like...

Which Artists: Rachel Parker



Find out about Rachel's journey to becoming a pattern designer

Make Repeat Patterns



<u>A resource by Rachel Parker to help</u> <u>students build repeat patterns</u>

Exciting Colour



A collection of resources by Rachel Parker to help you build your own colour moodboard

Collecting Colour

What We Like About This Resource...

"It's great to see how a simple exercise such as colour collecting, which can be done in a classroom setting, is also used in a professional capacity. This gives the activity a clear context and purpose. It's nice to see Rachel's decisions being made in real time, it demonstrates how artists are constantly reflecting on and self evaluating their own decisions. Rachel also shows us that she sometimes gets colour palettes from photos that she's taken herself, this is really exciting because it demonstrates how the artists experience is central to their work. Students will be able to bring their own experience and personality to this activity by having complete control over what their colour moodboard becomes." - Tobi, AccessArt

See How This Resource Is Used in Schools...









You Might Also Like...

Which Artists: Rachel Parker



Find out about Rachel's journey to becoming a pattern designer

Make Repeat Patterns



<u>A resource by Rachel Parker to help</u> <u>students build repeat patterns</u>

Exciting Colour



A collection of resources by Rachel Parker to help you build your own colour moodboard

How Colour Collection Inspires My Work

What We Like About This Resource...

"Rachel's work is so vibrant and full of joy, it's really exciting to see how she starts to form creative ideas around colour. Rachel highlights the importance of colour trends but also gives herself the opportunity to create her own trends which adds a level of playfulness and personality to her colour exploration. Seeing her colour books translate into fabric demonstrates a real clarity in her decision making process." — Tobi, AccessArt.

You Might Also Like...

Which Artists: Rachel Parker



Find out about Rachel's journey to becoming a pattern designer

Make Repeat Patterns



<u>A resource by Rachel Parker to help</u> <u>students build repeat patterns</u>

Exciting Colour



A collection of resources by Rachel Parker to help you build your own colour moodboard

Escaping Wars and Waves -Encounters with Syrian Refugees

What We Like About This Resource...

'This resource really demonstrates how art can successfully bring awareness important to humanitarian issues, promote inclusivity and can give a platform to those who otherwise wouldn't be heard. The links between text, photos and drawings are really strong and demonstrate the creative process used by Olivier from start to finish. I really like the inclusion of suggestions for students within the post, which encourage students to learn more about their community and to understand the experience of being displaced. This is turn will hopefully inspire the next generation to be part of an inclusive and empathetic society.' - Tobi, AccessArt

Exploring Macbeth Through

Art: Macbeth Portraits

Learning from Permaculture Design Principles

Making a Treehouse


You May Also Like...

Pathway: Stick Transformation project



This is featured in the 'Stick Transformation Project' pathway

Talking Points: treehouses



Expressive Painting & Colour Mixing

What We Like About This Post: "I love that this activity introduces students to colour mixing in a fun and interactive way, steering away from the more formal colour wheel and promoting a more intuitive way of colour mixing. The use of sketchbooks also gives students the opportunity to curate their work, nurturing the individuals creative decision making." — Tobi, AccessArt

What Is Sculpture?

You May Also Like...

Pathway: Playful Making



Featured in the 'Playful Making' pathway

Pathway: Making Birds



This is featured in the 'Making Birds' pathway

Talking Points: Introduction to Sculpture



Workshop Season in Review

Green Thumbs

How I Use Sketchbooks & Drawing


Kitchen Lithography

See This Resource Used In Schools...


















Creating Repeat Patterns With Rachel Parker

What We Like About This Resource...

"This is a great activity for really tuning into colour and shape. The process is ultimately quite a refined one (ie making a pattern balanced and repeated 'correctly') — but there's plenty of scope for exploring pattern in a more experiential way prior to the refinement page. Try one of the recommended resources below to introduce pattern and begin with some open ended activities to build

You Might Also Like...

Pathway: Exploring pattern

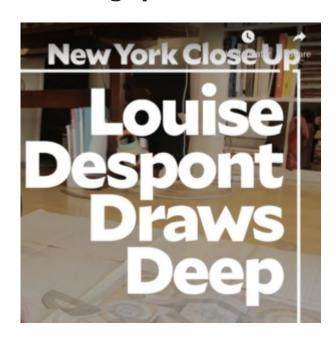


This is featured in the 'Exploring Pattern' pathway

Talking Points: Andy Gilmore



talking points: Louise Despont



Inspired by Rachel Parker



Teachers Explore Pattern, Shape and Texture



Block Printing Repeat Patterns



Still Life Compositions: Inspired by Cezanne

What We Like About This Resource....

"This activity walks through a number of different processes and taps into multiple skills. This provides a rich exploratory project for children to fully immerse themselves in. Cezanne was the focus artist for this project, but other contemporary still life painters could be used as starter inspiration. We actually advocate showing the work of more than one artist as this builds knowledge of how approaches to painting, drawing etc differ. This also helps children move towards a personal response rather than creating a 'copy' of one particular artist's work" — Rachel, AccessArt

You Might Also Like....

Pathway: Exploring Still Life



This is featured in the 'Explore Still Life' pathway

talking points: Flemish and Dutch Still Life Painters



Talking Points: Paul Cezanne



talking points: Contemporary still life



Outdoor Art In Urban Gardens

Collage Streets


What We Like About This Resource....

"This project provides a real opportunity for children to engage with a range of different processes to produce truly individual final results. Jan Miller is an experienced teacher and connects her projects well with learning outcomes. In this case, children are encouraged to have a loose approach and to make their own creative decisions — which is such a valuable part of any child (or adults!) creative education". — Rachel, AccessArt

You Might Also Like....



Painted Houses



One Line Street



Responding to Place

Sketchbook Journey At Haslingfield Primary School