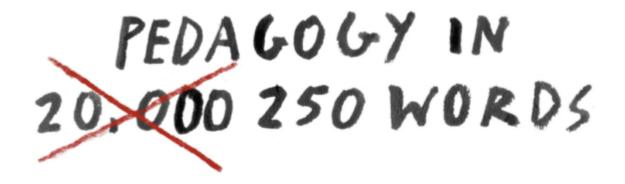
Pedagogy in 250 Words

<< Back to Visual Arts Pedagogy <<</pre>

>> Back to Video Enabled Resources >>

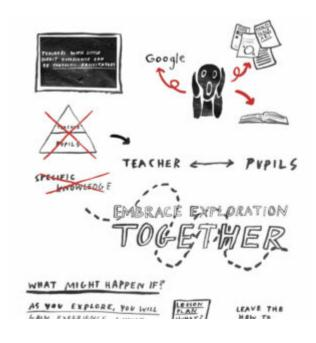
AccessArt is creating a series of bitesize animations which explore the thinking behind various aspects of visual arts teaching and learning.

If you are having issues viewing videos it may be due to your schools firewall or your cookie selection. Please check with your IT department.



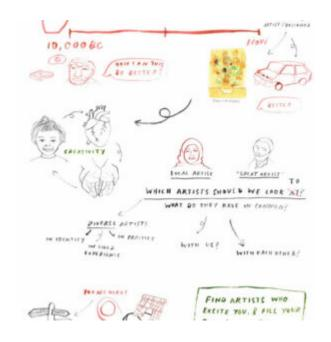
Approach

How Do non-specialists teach art?



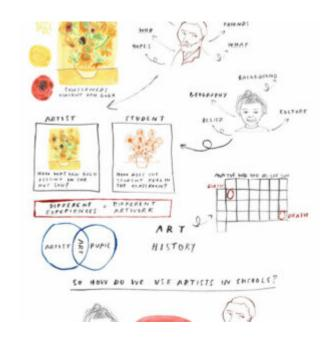
How can we best facilitate art if we
ourselves are not experts?

Which Artists should we look at in primary school?



How do we decide which artists to look
to?

How do we use artists in schools?



How can we use artists to inspire our own
creativity?

why visual literacy is an important skills



Why is it important to teach visual

literacy skills?

How do we assess creativity?



How can we assess creativity in a
sensitive and appropriate?

How Do We Adapt our Art Teaching to Include Children with Specific Educational Needs?



How can we navigate the varied landscape
of teaching and learning in SEN?

Making

Making is Hard



Making anything with our hands is a hard, brave thing to do.

What is sculpture?



An Introduction to sculpture

Design Through Making



<u>AccessArt advocates the 'Design through Making' approach, but what does that mean?</u>


Drawing

What is Drawing?



<u>Drawing is an exciting, dynamic subject,</u> <u>and it embraces lots of different skills,</u> <u>activities, intentions and outcomes.</u>

Show Me What you see



This method can be used by pupils and teachers to help focus looking, and aid drawing.

What Are drawing Skills?



You might be familiar with the term 'formal drawing skills' but do you know about the many other skills involved in drawing?

<< Back to Visual Arts Pedagogy <<</pre>

>> Back to Video Enabled Resources >>