EYFS: How Can We Use Our Bodies To Make Art?

<< Back to the EYFS and SEND Curriculum Collection
page<<</pre>

We often assume we make art using our hands and eyes, but we can use all our senses to inform our exploration.


Resources in this session encourage pupils to explore how they can engage with the world and explore materials through their bodies and their senses.



EYFS


Try These Activities...

Talking Points: Dancing to Art



How can we use our bodies to make a response to the art we see? See the Resource.

Mark Making & Sound



Adapt this resource to enable an exploration of drawing inspired by sounds. <u>See the Resource.</u>

Movement Maps



Adapt this resource to explore how movement and memory can be translated into drawing. <u>See the Resource.</u>

Repeat Pattern Printing Roller



Explore the tactile qualities of materials combined with movement to make patterns. <u>See the</u> <u>Resource.</u>

Hands, Feet and Flowers



Use hands and feet to make prints. Please note this resource also features in Year 1 of the <u>AccessArt Primary Art Curriculum</u>, so if your school uses it then you may want to adapt the theme and colours used. <u>See the Resource.</u>

Dressing Up As Fossils




Adapt this resource to enable large scale drawings or paintings and explore relationship with the artwork they create. <u>See the Resource.</u>

<u>To Colour</u>




Adapt this resource to suit the needs of your children. Explore questions such as 'what does colour feel like?' and 'what does colour smell like?' through a series of sensory activities. <u>See the Resource</u>.

Printing with String



Explore three different methods of creating

simple prints using string and poster paint. <u>See</u> the Resource.



The EYFS and SEND Curriculum Collection Page



Explore our Primary Art Curriculum (yrs 1 to 6)





A special thank you to Scola and Daler Rowney for their support.