
Collage Streets

By <u>Jan Miller</u>

Jan Miller is an Art and Design Technology teacher and magazine editor with 25 years' experience. In this resource, Jan demonstrates the process of using collage imaginatively in two ways to create individual pieces, that can be joined together to form a collaborative piece.



	Please	log	in	here	to	access	full	content.
Username								
Password								

Login ⋈ Remember me
<u>Forgot Password</u>

To access all content, I would like to join as...

An Individual



Creative practitioners, educators, teachers, parents, learners...

From £3.50

An Organisation...



Schools, Colleges, Arts Organisations: Single and Multi-Users From £42

AccessArt is a UK Charity and we believe everyone has the right to be creative. AccessArt provides inspiration to help us all reach our creative potential.

What We Like About This


Resource....

"This project provides a real opportunity for children to engage with a range of different processes to produce truly individual final results. Jan Miller is an experienced teacher and connects her projects well with learning outcomes. In this case, children are encouraged to have a loose approach and to make their own creative decisions — which is such a valuable part of any child (or adults!) creative education". — Rachel, AccessArt

You Might Also Like....



Painted Houses



One Line Street



Responding to Place

Graphite Sketches of Artist

Retreats

You May Also Like...

Pathway: Mixed Media Land and city scapes




This is featured in the 'Mixed Media Land and City Scapes' pathway

Talking Points: Kittie Jones



Talking Points: Vanessa Gardiner



Talking Points: The Shoreditch Sketcher



Water and Rock: Teenagers explore building drawings with graphite and modroc

Teenagers look at pieces of chalk and flint and explore the physicality of rocks and geological processes with graphite and plaster.

Illustrating Jabberwocky'

'The

In this resource, AccessArt contributor Eleanor Somerset, illustrates how she worked with a group of 7-10 year old pupils and another of 10-15 year old budding artists, at the

Little Art Studio in Sheffield, on a series of workshops to illustrate Lewis Caroll's The Jabberwocky.

Painting the Storm, at Bourn Primary Academy

Nest

See This Resource Used in Schools...














You May Also Like...

Pathway: Sculpture, Structure, Inventiveness & determination



This is featured in the 'Sculpture, Structure, Inventiveness & Determination' pathway

Talking Points: What can we learn from birds



Drawing source material: nests



Watercolour Washes Inspired by the Tapestries of Henry Moore

Introducing children to working with a restricted palette of watercolours.

Drawing Cloth with Water Soluble Graphite

Exploring how water soluble graphite can be used to create tonal contrast and to portray soft texture, shape and form. Full AccessArt Members Only

Developing a Drawing Through Exploration of Drawing Media

How we can encourage children to develop their drawing approach through offering a variety of media and encouraging reflection. Full AccessArt Members Only

Drawing Water!