#### Layers

Teenagers draw on layers of acetate to make a palimpsest with Melissa Pierce Murray.

# The Making of: "Being Creative Builds Your Sense of Self": A Simple Building Block Animation

Be inspired to make a simple stop motion animation using building bricks!

#### 'Meet and Make' Teacher CPD Event and Resource Share

See how teachers, museum educators, the local scrap store and arts organisations were brought together for a making session inspired by Brilliant Makers at Arbury Primary School, Cambridge with year three teacher Eilis Hanson.

## Simple Animation: Making a Flick Book

Flick books are a great way to make simple animations.

#### **Animation Software**

Simple advice to help you chose and use accessible animation software and hardware. No experience needed!

## The Making of: "Everyone Else is Better Than Me!"

Simple animation technique using a vegetable, but a great example of how a clear message and thoughtful animation can communicate emotion.

#### Nursery Night Time Collage

Inspired by the AccessArt Village, artist Rachel Thompson works with pre-school aged children in St Matthew's Nursery School, Cambridge to make their very own night time scenes with collage and wax-resist.

## Making the Gift of Home this Winter

The AccessArt Village in the Ruskin Gallery, Cambridge and how to celebrate community, creativity and home.

## Santa comes in all Shapes and Sizes: Yr 3 Make Bouncing Santas!

A fun end of term project that would also be perfect to do at home — making model Santas with character! Jan Miller share a process to make 3D model Santas using simple materials and processes. This activity can be used with children aged 7 to 14 (any KS, 2, 3 children).

#### Simple Casting Techniques by Melissa Pierce Murray

Artist Melissa Pierce Murray led a series of workshops for teenagers exploring a variety of casting techniques.

#### **Hand Casts**

In this post, artist Melissa Pierce Murray, shows, step-bystep, how teenagers made modroc casts of their hands.

#### Clay Moulds

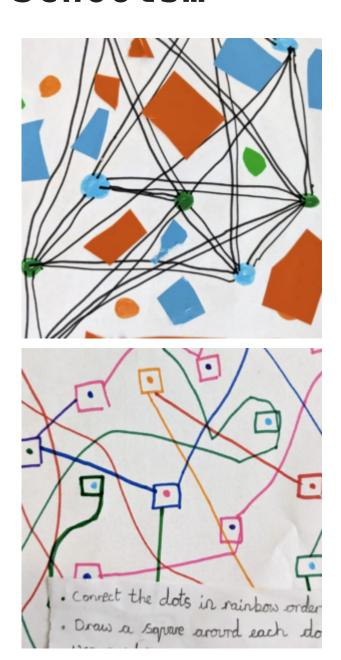
In this post, artist Melissa Pierce Murray, shows, step-bystep, how teenagers explored plaster casting by making simple clay 'waste moulds' and then moved on to making simple 'two piece moulds'.


#### **Alginate Casting**

Artist Melissa Pierce Murray introduces teenagers to the process of casting with non-toxic and fast-setting alginate.

#### Rules and Resolutions

## See This Resource Used In Schools...





You May Also Like...

Pathway: Exploring pattern

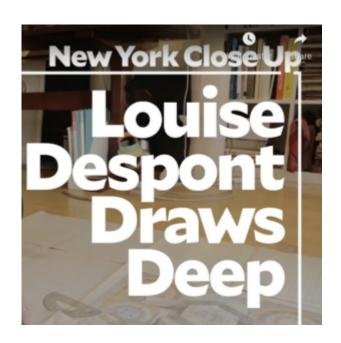


This is featured in the 'Exploring Pattern' pathway

Talking points: Andy Gilmore



talking points: Louise Despont



## Drawing in the Dark: Developing a Visual Language

#### **Animating Hands!**

Using image frames from video to create quirky animations of hands moving!

#### #BeACreativeProducer

#### Animating a Demonstration!

Using cut-out images against a green screen to make a simple stop motion animation.

#### For Remembrance Day

Anne-Louise Quinton creates a project for her Year 9 pupils to commemorate Remembrance Day. The teenagers worked collaboratively to create a collaged frieze of paper soldiers in response to an artwork by John Singer Sargent and a war poem by Wilfred Owen.

#### Japanese Sushi Inspires Our Art

Jan Miller leads a project enabling children to explore materials and learn from another culture by creating colourful, large-scale mixed media drawings inspired by food from Japan. This activity is suitable for older KS1 and KS2 children.

#### Japan - Ceramics Inspire Painting and Painting Inspires Ceramics

Jan Miller shares a class project that uses the work of a contemporary Japanese ceramicist to inspire vibrant paintings in a variety of materials. The children then used their own art to design ceramic vessels.