Building and Drawing

By Paula Briggs

This resource shares the Week Four session at <u>Jeavons Wood Primary School in Cambourne</u>, Cambridgeshire, in which I'll be working with a year 5 pupil (Lily-Rani) and a year 4 pupil (Daniel) for one hour once a week. Through regular sessions, and in collaboration with the school, the aim is to:

- Provide the opportunity for the children to develop their hands-on making and visual arts skills through regular contact and small group work;
- Help build confidence in the children in all areas of their school life, including academic, social, creative and practical skills, and so demonstrate the importance of hands-on creative exploration;
- Inspire visual arts projects amongst other pupils and staff in the school by sharing outcomes.



Week Four - Building and Drawing



Magnet and metallic forms

This week I took in a super strong magnet and a collection of iron forms. We took it in turns to create our own minisculptures working with the magnetic forces.



Magnetic Sculpture

	Please log in here to access full content.
Username	
Password	
	Login ⋈ Remember me
	<u>Forgot Password</u>

To access all content, I would like to join as...

An Individual



Creative practitioners, educators, teachers, parents, learners...

From £3.50

An Organisation...



Schools, Colleges, Arts Organisations: Single and Multi-Users From £42

AccessArt is a UK Charity and we believe everyone has the right to be creative. AccessArt provides inspiration to help us all reach our creative potential.

Feeling Our Way Around Wool

Early Primary Sketchbook Exploration

Lights | Camera | Action | we all love glow-in-the-dark tape! By Sara Dudman

The August Creative Challenge Gallery — Week Four

Drawing Spirals

See How This Resource Is Used in Schools...

















You May Also Like...

Pathway: Spirals




Featured in the 'Spirals Pathway'

Talking Points: Molly Hausland




The ancient art of kolan



Drawing with a Ruler

You May Also Like...

Pathway: Exploring Form Through Drawing



This is featured in the 'Exploring Form Through Drawing' pathway

Pathway: Stick Transformation project




This is featured in the 'Stick Transformation Project' pathway

The drawing journey




See Drawing Projects for Children for more Drawing Exercises



Developing Sketchbook Work with Pink Pig Sketchbooks

Find more drawing and making ideas!



Drawing Projects for Children and Make,
Build, Create. Blackdog Publishing
2015/2016

Draw your Home: Collage, Stitch and Fabric Crayons

Drawing Outside & Never-Ending Landscapes Our River — Year Five Pupils Build a Communal Drawing in Four Steps

Inspired by Christo: Mixed Media Drawings

Drawing Space/Drawing in Space

Year Three Pupils Explore Stencils, Composition and Expressive Mark Making with Oil Pastels

You May Also Like...

Pathway: working with shape and colour



This is featured in the 'Working with Shape and Colour' pathway

Talking Points: Henri Matisse Cut Outs



Talking Points: Romare Bearden

to do in my collages is bring the Afro American experience into art and GIVE IT A UNIVERSAL DIMENSION.

Monoprinting Inspired by Goya, Turner and Cornelius in the Education Room at the Fitzwilliam Museum, Cambridge

This post follows on from Gathering Marks and Tearing Paper to Appreciate Prints by Goya, Turner and Cornelius at the Fitzwilliam Museum, Cambridge and shares how teachers enjoyed monoprinting on a big scale. The session was facilitated by Paula Briggs and Sheila Ceccarelli from AccessArt and Kate Noble from the Fitzwilliam Museum, Cambridge.

Linking Flock Together to your Curriculum: Key Stage 1 - 3

Using Monoprinting and Sketchbooks to Explore GCSE English Literature Poetry

A session for teenagers exploring how a hands on creative activities might engage students in their revision, and how monoprinting and sketchbook processes might aid a personal connection to the poetry text.

Doppleganger Drawing

Drawing for Science, Invention & Discovery Even If

You Can't Draw by Paul Carney

Visualisation Drawing